

## Let's do this together!

If you're a First-Time Seller, you'll find everything you need to know —right here in this Guide—to help you turn your outgrown kid items into CA\$H.







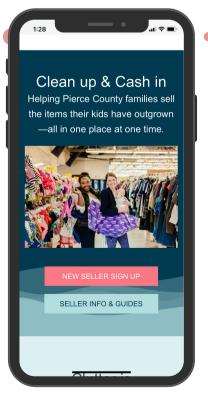




## **First Things First: REGISTER**

Save your spot by registering as a Consignor at the event(s) you prefer.





## STEP #1 Gather





#### **Kids Grow Fast!**

Each child cycles through a wardrobe every 6 months. So, if you're feeling like you have lots of outgrown clothes in your home, you're not alone!

Plus, you can also sell items you likely have around your home. Here are some places to look for more to sell.

## **Check all over your home!**

#### **Bedrooms**

clothing + shoeslamps + rugs

• gliders + rockers

boppies + monitors

#### **Closets**

sheets + towels
diapers + new supplies
step stools
pillows + blankets
maternity wear

**Playrooms** 

puzzles + games
family DVDs
dress up + costumes
crafts + supplies
instruments
gaming systems

#### **Bathrooms**

diaper disposal systemsbath toys + suppliesnewborn tubs

...and check the garage!



## Have any of these hot-selling items?

#### **Large toys**

- exersaucers
- rockers
- play kitchen sets
- tool bench play sets

#### **Furniture**

- toddler beds
- dressers + bassinets
- changing tables

## **Feeding supplies**

- new pacifiers
- dishes + lunch boxes
- sippy cups + boosters
- safety items

## **Outdoor toys**

- bikes + trikes
- scooters + skates
- ride-on toys
- playhouses



# STEP #2 Soft





## Keep | Toss | Sell

It's okay to **KEEP** the items that you just aren't ready to part with yet. **TOSS** the items that are too well-loved (stains, missing pieces, or are not working).

## SELL the items that meet these 4 C's:

**CLEAN** 

The newer it looks, the better it sells. Check carefully for stains and holes in clothing. Clean all clothing and non-clothing items thoroughly.

**CURRENT** 

Sell warm weather clothing and shoes at our Spring/Summer sale. Sell cold weather items at our Fall/Winter sale. Shoppers love current styles that are in fashion.

COMPLETE

Be sure all parts & pieces are present before you tag items. Shoppers want to open their items when they get home and find everything in working order.

COMPLIANT

Important Safety Guidelines apply to car seats, cribs, infant equipment & toys. All of the Recalls & Safety Standards are listed at **jbfsale.com** for you to check each of your items before you sell.



**Safety Waivers Required** for all Cribs & Car Seats







## **Shopper-Focused Pricing**

Ask yourself, "What price would make me buy this item without hesitation...and brag about my bargain to my friends?"

## \*\*\*\*\*\*\* Rule \*\*\*\*\*

**ALL hanging clothing** should be priced at \$3 or more. If needed, group items together to get to the price. This ONLY applies to clothing on the racks.

Retail Price
less than

JBF Clothing Price

**Value Brands:** 

Cherokee, Circo,

Faded Glory, Garanimals

Pricing Non-Clothing Items

> Toys Books

Baby Gear

Furniture

Electronics

Strollers + Joggers Sporting Goods

60-80% off retail

\$10

less than

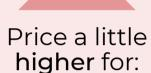
\$20

**53-6 Standard Brands:** 

Carter's, Old Navy, Children's Place, Nike

## Want to SELL **Even MORE?**

Choose to REDUCE. which allows your items to sell at 50% off during discount sale days



- new with tags
- hot selling
- like-new
- large toys

## lower for:

infant clothing

Price a little

- play clothes
- good condition
- maternity



**65-75%** off retail

**Boutique Brands:** 

Crewcuts, Mud Pie, Matilda Jane



## **Bundle Items to Save Time**

As you are thinking about prices, consider creating sets or bundles. Put an outfit together, or a set of same-size onesies. Bundle 6 pair of socks together, or several superhero figures. Shoppers love it, and you only have to create one JBF tag!

## Price

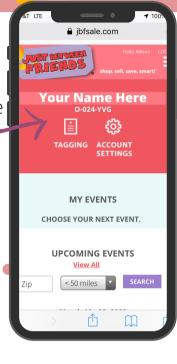


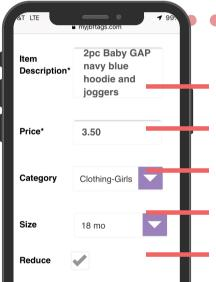


## **Where to Create Your Tags**

Now that your items are inspected and bundled, it's time to log in to your JBF Profile and enter your tag data.

- 1.www.dallas.jbfsale.com
- 2.login
- 3. click on TAGGING





Donate

Quantity\*

## **Creating Tags**

Include brand, colors, number of pieces included

You choose the price

Choose the category that fits best (leave blank if you can't decide)

Indicate size for clothing and shoes

A check mark here will allow your item to sell at 50% off on Half Price Day

A check mark here will allow your item to be donated if unsold

This feature is if you have more than one of the exact same item and want to create several tags at once



If you are entering tags on your mobile device, use talk-to-text to go even faster.





## **Print Your Tags**

Print tags on 8.5"x11" white cardstock. Tags print 9 per page.

## Reso





## **Preparing Your Items & Attaching Tags**

Now that your JBF tags are printed, cut them apart and sort them by gender, type and size to make this step go smoother.



### Gather these supplies to make your prep faster:

- hangers
- clear self-sealing bags (zip-loc)
   ribbon/string
- zip-ties
- · clear tape & painter's tape
- safety pins or tagging gun scissors
- · clear (saran) wrap
- hole-punch

## **TOYS & GEAR**

### **Two Essentials:**

- Tag is attached securely (won't fall off) &
- All pieces secured together (won't separate; tape bags closed)



















## Press





## **CLOTHING**

## **Hanging & Tagging Clothing**

Put clothing on a hanger. Bundle socks, infant mittens & hats, as well as accessories. Attach JBF tag with safety pin or tagging gun. If needed put items in a clear self-sealing bags, tape securely closed.



### \*\*\*\*Hanger Direction\*\*\*\*

Be sure the hanger hook opens to the left, like a question mark. Attach JBF tag to front of item.





## **Creating Outfits**

It's okay to bundle items into sets. Secure pieces to hanger using safety pins and then zip-tie hangers tightly together so outfit remains together as a set.



## **Tagging Gun**

If you use a tagging gun to attach JBF tags, only puncture the garment tag or an inside seam so that you do not damage the fabric.

## Press





## **Bundling in Bags**

Multiple bottles (or other like items) should be placed in a bag. Attach tag directly and secruely to the bag, tape closed.



#### Accessories

Use clear bags to bundle sets of socks, hair accessories, infant mittens and hats.
Display neatly so shopper can see well.
Tap JBF tag on the outside of bag and tape bag closed.



#### Hats

Simply attach JBF tag to hats using a safety pin or tagging gun. No need to use a bag.



## Hanging Multiple Items on a Hanger

Multiple items—that are all the same size—can be hung on a single hanger. Use a safety pin or tagging gun fastener (through a sturdy waistline or seam, never tag straight through clothes, it will create a hole) to attach pants/skirts to hangers.

## STEP #5 DOG CHILLIANS.



#### You did it!

Now that your items are tagged, you'll want to pack items **organized by type and size** so that your Drop Off process is easy and fast.

## Seller Drop Off for JBF Dallas

SEPT 14TH • 6P-9P STAR CONSIGNORS ONLY & SEPT 15TH • 8A-8P ALL CONSIGNORS 1700 RODEO DR. MESQUITE



Plan for 60-minutes to drop off your items. Longer if you have 250+ items to drop off. Drive to the Convention Center, Park and Enter the building with one tagged item to **Check In**...don't forget to pick up your Presale Passes!



Your first stop will be Clothing Inspection. Leave your clothing items here while you place all of your non-clothing items where they belong on the sales floor. Then, return to Clothing Inspection to pick up your items. You'll hang all clothing in gender/size areas on the racks.



All items that a child sits in, is carried in, or sleeps in will be inspected on the sale floor by our Recalls Specialist.



For your Large Items, you will attach a yellow ticket to the items which makes it easier for shoppers to purchase your items during the sale.

That's It! You're Done!

## During the Sale FRIENDS.



## Make time to SHOP

MAKE SURE YOU GET THE BEST DEALS FOR YOUR FAMILY!



### Watch Your Consignor Check Grow

You can view your sold items! Log in to your JBF Profile, click on TAGGING, then choose REPORTS.



#### **Share Free Tickets**

Now is the time to tell everyone to shop! The more you share, the bigger your consignor check will grow. Be sure all the families in your life know about the resource of JBF this week!



## **Unsold Items Donated to Charity**

Are distributed to help families through our Charity Partner. Thank you for helping others.



## Presale Shopping Thurs. | 9/16

- 11:00am 15 hour Team Member presale (\$60 value) \*
- 12:00pm: 10 hour Team Member presale (\$50 value) \*
- 1:00pm: 5 hour Team Member presale (\$40 value) \*
- 2:00pm: Consignor presale (\$30 value) \* +1 guest (\$30 value)



## 1/2 OFF Sale Shopping Sat. |9/18

- 3:00pm 15 and 10 hour Team Members +1 guest (\$40 value)
- 4:00pm 5 hour Team Members +1 guest (\$20 value)

Sunday, March 21st

• 10am Consignors +1 guest (\$10 value)



(If items are not donated)

## Monday | 9/20 | 4-6pm

6:01pm donation truck is loaded, with all items left.

If we are able to open pick up early, a text will be sent out and it will be posted in the JBF Dallas Consignor Group.